AVAILABILITY-BASED IMPORTANCE FRAMEWORK FOR SUPPLIER SELECTION

Kash Barker Industrial and Systems Engineering University of Oklahoma

Jose E. Ramirez-Marquez Systems and Enterprises Stevens Institute of Technology



Acquisition Research Symposium May 13-14, 2015

THE BASIC IDEA

- We want a means to incorporate an ability to meet system availability needs into the supplier selection process
 - Addressing "how do we build in system availability in the supplier selection process?"

We do this by determining


- How important a component is to system availability
- How well a supplier performs in providing that important component



FUNDING SOURCE, PUBLISHED RESULTS

- Naval Postgraduate School Assistance Grant/Agreement No. N00244-14-1-0027 awarded by the NAVSUP Fleet Logistics Center San Diego
 - The views expressed here do not necessarily reflect the official policies of the Naval Postgraduate School
- Two published/accepted journal articles
 - Gravette, M.A. and K. Barker. 2014. Achieved Availability Importance Measures for Enhancing Reliability Centered Maintenance Decisions. *Journal of Risk and Reliability*, 229(1): 62-72.
 - Hague, R.K., K. Barker, and J.E. Ramirez-Marquez. 2015. Interval-valued Availability Framework for Supplier Selection Based on Component Importance. Accepted in International Journal of Production Research.





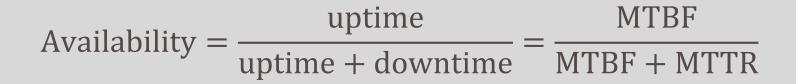
Methodological background Integrated framework for supplier selection Concluding remarks

METHODOLOGICAL BACKGROUND

- We integrate several ideas to the selection of sole-source suppliers for component parts
 - Availability-based importance measures
 - Multi-criteria decision analysis
 - Interval arithmetic

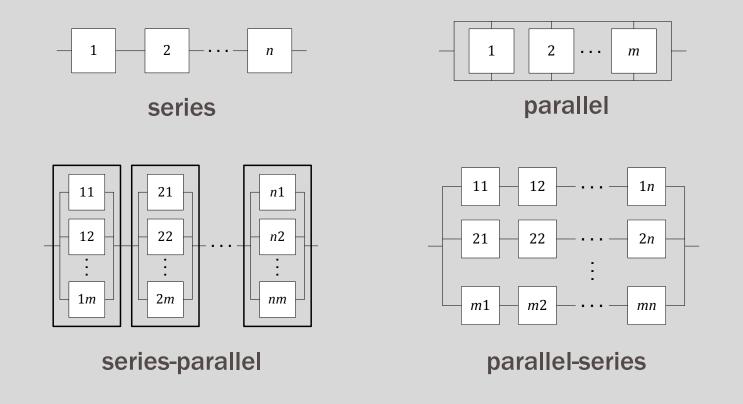


Availability broadly combines reliability (mean time between failure, MTBF) and maintainability (mean time to repair, MTTR)





For many traditional systems, availability can be calculated analytically





Importance measures have often been used in reliability engineering to determine how important a component is to the overall performance of the system

• e.g., Birnbaum importance for system reliability, $I_i^B = \frac{\partial R_s}{\partial R_i}$

Gravette and Barker [2014] considered availability as a system performance measure ∂A_s

$$I_i^A = \frac{\partial A_s}{\partial A_i}$$



For example, the availability of a seriesparallel system

$$A^{\rm SP} = \prod_{i=1}^{n} \left[\prod_{j=1}^{m} A_{a_{ij}} \right] = \prod_{i=1}^{n} \left[1 - \prod_{j=1}^{m} \left(1 - \frac{\text{MTBF}_{ij}}{\text{MTBF}_{ij} + \text{MTTR}_{ij}} \right) \right]$$

Therefore, the importance of parallel component j in subsystem i would then be

$$I_{ij}^{SP} = \frac{\partial A^{SP}}{\partial A_{ij}}$$

$$= \prod_{k \neq i}^{n} \left[1 - \prod_{l=1}^{m} \left(1 - \frac{\text{MTBF}_{kl}}{\text{MTBF}_{kl} + \text{MTTR}_{kl}} \right) \right] \times \prod_{l \neq j}^{m} \left(1 - \frac{\text{MTBF}_{il}}{\text{MTBF}_{il} + \text{MTTR}_{il}} \right)$$
7.be UNIVERSITY of OKLAHOMA
School of Industrial and Systems Engineering
9

MULTI-CRITERIA DECISION ANALYSIS

- We want to choose a sole supplier based on how effectively it can supply available components in the system
- Therefore, we have multiple criteria: the availability of each component in the system
- And we can weight those components according to how important they are
- So we need a multi-criteria decision analysis technique to rank suppliers





MULTI-CRITERIA DECISION ANALYSIS

We choose a technique called TOPSIS

- Technique for Order Preferences by Similarity to an Ideal Solution
- Common in supplier selection problems

Based on the idea of a compromise solution

Closeness to the best solution, distance from the worst solution



MULTI-CRITERIA DECISION ANALYSIS

What we do with TOPSIS: compare several alternatives across multiple weighted criteria

Availability provided by each supplier for each component

		Criterion 1	Criterion 2	• • •	Criterion C
Sole suppliers	Alternative 1	<i>x</i> ₁₁	<i>x</i> ₁₂	• • •	<i>x</i> _{1<i>C</i>}
	Alternative 2	<i>x</i> ₂₁	x ₂₂	• • •	<i>x</i> _{2C}
	:	:	6 6 6	• •	:
	Alternative B	x_{B1}	x_{B2}	• • •	x_{BC}
	Weights	<i>W</i> ₁	<i>W</i> ₂		W _C

Weights determined by component importance



INTERVAL ARITHMETIC

- There will likely be uncertainty associated with component availability provided by each supplier
 - Reliability is uncertain
 - Maintainability is uncertain
- And we may not have a probability distribution describing this uncertainty
 - "Forcing" a distribution when it is not known for sure could do more harm to the decision making process than good




INTERVAL ARITHMETIC

We represent uncertainty with an interval

- Assume we know a lower bound and an upper bound of metrics of interest (e.g., MTBF, MTTR)
- We can use a decision rule y
 to compare Y and Z

$$Y \succ Z \iff \begin{cases} \frac{y}{\overline{y}} > \overline{z} & \text{Best case} \\ \overline{y} > \overline{z} & \text{Worst case} \\ (\underline{y} + \overline{y}) > (\underline{z} + \overline{z}) & \text{Laplace} \\ \theta (\underline{y} - \underline{z}) > (1 - \theta)(\overline{y} - \overline{z}), \theta \in [0, 1] & \text{Hurwicz} \\ (\overline{y} - \underline{z}) > (\overline{z} - \underline{y}) & \text{Min regret} \end{cases}$$





Methodological background Integrated framework for supplier selection Concluding remarks

FRAMEWORK FOR SUPPLIER SELECTION

We integrate the existing methodologies into a four-step framework

Step 1. Calculate the interval-valued availability importance for each component Based on historical performance or OEMs, importance is determined reflecting uncertainty using intervals

Step 2. Rank component according to availability importance Interval arithmetic decision rules used to rank components according to their importance in contributing to availability of the system

Step 3. Calculate weights for components

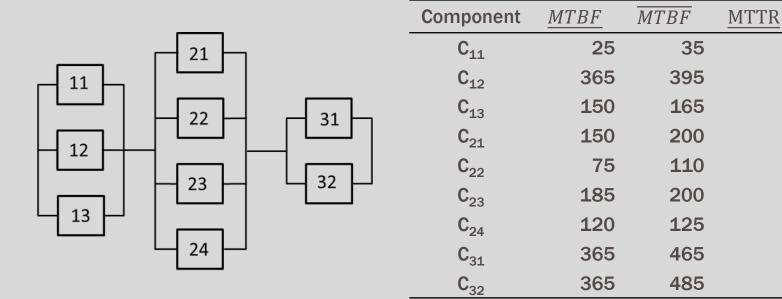
Interval availability importance of each component is used to calculate a scalar importance weight, with all weights summing to ${\bf 1}$

Step 4. Apply TOPSIS to select supplier

Suppliers compared with multi-criteria decision analysis technique, where interval availability for component *i* acts as the *i*th decision criterion, weighted by the importance of that component in the availability of the system



We applied the approach to a series-parallel system, inspired by an aircraft servo-actuation system





MTTR

1.5

Based on the intervals for MTBF and MTTR, we rank the importance of the nine components

Risk neutral Laplace rule

Component	Laplace criterion $\left(\underline{I_{ij}^{SP}} + \overline{I_{ij}^{SP}}\right)$	Rank
C ₁₁	0.0123	5
C ₁₂	0.0501	3
C ₁₃	0.0347	4
C ₂₁	0.0022	8
C ₂₂	0.0016	9
C ₂₃	0.0059	6
C ₂₄	0.0093	7
C ₃₁	0.2532	1
C ₃₂	0.2203	2



We have interval-valued availability capabilities for each component from each of four suppliers

	Supplier								
	S ₁		S	S ₂		S ₃		S ₄	
Component	$A_{S_1,c}$	$\overline{A_{S_1c}}$	$\underline{A_{S_2c}}$	$\overline{A_{S_2c}}$	$A_{S_3,c}$	$\overline{A_{S_3,c}}$	$\underline{A_{S_4,c}}$	$\overline{A_{S_4,c}}$	
C ₁₁	0.85	0.99	0.82	0.98	0.81	0.99	0.86	0.97	
C ₁₂	0.90	0.99	0.85	0.99	0.89	0.97	0.91	0.99	
C ₁₃	0.85	0.94	0.91	0.99	0.86	0.92	0.88	0.97	
C ₂₁	0.84	0.94	0.87	0.96	0.88	0.99	0.91	0.99	
C ₂₂	0.84	0.94	0.87	0.96	0.88	0.99	0.91	0.99	
C ₂₃	0.91	0.98	0.90	0.97	0.92	0.97	0.87	0.99	
C ₂₄	0.91	0.98	0.90	0.97	0.92	0.98	0.87	0.99	
C ₃₁	0.81	0.95	0.86	0.97	0.92	0.95	0.89	0.93	
C ₃₂	0.88	0.95	0.93	0.98	0.88	0.96	0.90	0.97	





Finally, we integrate the following into a ranking of suppliers

- Interval-valued supplier availability capabilities
- Weights associated with component importance
- Laplace rule for comparing interval values

Supplier	Laplace criterion $\left(\underline{D_b^{\star}} + \overline{D_b^{\star}}\right)$	Rank
S ₁	0.631	4
S ₂	1.596	3
S ₃	1.857	1
S ₄	1.607	2




For this particular illustration, the ranking of suppliers differs slightly when considering a point estimate for availability

Relative to interval values and the Laplace rule

	Interval u	ncertainty	Point estimate		
Supplier	$\left(\underline{D_b^{\star}} + \overline{D_b^{\star}}\right)$	Rank	D_b^{\star}	Rank	
S1	0.631	4	0.5741	3	
S ₂	1.596	3	0.2129	4	
S ₃	1.857	1	0.6391	1	
S ₄	1.607	2	0.5952	2	





Methodological background Integrated framework for supplier selection Concluding remarks This work provided two important perspectives

- First, determining component importance based on system availability
- Second, using availability-based importance to rank sole suppliers of components
- Ultimately addressing "how do we build in system availability through appropriate supplier selection?"



CONCLUDING REMARKS

We'd like to extend our formulation for more complex systems

- i.e., those systems that don't fall into the traditional four system designs for which analytical solutions exist
- Could then describe selection of suppliers of, say, infrastructure network services

This work resulted in two published/accepted papers



END OF PRESENTATION

contact: kashbarker@ou.edu

learn more@www.ou.edu/systemslab

